Southern Methodist University Dedman - Spring 2019 - 1192

Course: IntrotoMatrixComputation0011192: MATH5316-001-1192-MATH5316 Sect 001 1192 : Daniel Reynolds

Instructor: Daniel Reynolds *
Response Rate: 6/14 (42.86 %)

1 - Please Answer Each of	the Followi	ng											
The syllabus clearly expla	ned the goa	ls for learni	ng, gradin	g policy, and the	sched	dule.							
Response Option	Weigh	t Freque	ency Percent	Pei	Percent Responses Means								
Strongly Agree		(4)	5	83.33%					3.83	3.63	3.60	1	
Agree		(3)	1	16.67%									
Disagree		(2)	0	0.00%	ı								
Strongly Disagree		(1)	0	0.00%	ı								
Not Applicable		(0)	0	0.00%	1								
		•		•	0	25	50	100	Question	College	Departmen	nt	
Response Rate	Mean	STD	Median	College		Mean		STD	Median	Department	Mean	STD	Median
6/14 (42.86%)	3.83	0.41	4.00	8039		3.63		0.63	4.00	596	3.60	0.67	4.00

1 - Please Answer Each of	the Followi	ng													
Class time was well-organ	Class time was well-organized.														
Response Option		We	eight	Frequency	50.00% 33.33% 16.67% 0.00%							Me	ans		
Strongly Agree		((4)	3	50.00%					3.33		3.51	3.47		
Agree		((3)	2	33.33%										
Disagree		((2)	1	16.67%										
Strongly Disagree		((1)	0	0.00%	1									
Not Applicable		((0)	0	0.00%	1									
				•	•	0	25	50	100	Question	n	College	Departmer	nt	
Response Rate	Mean	STD	М	edian	College		Mean	1	STD	Median	1	Department	Mean	STD	Median
6/14 (42.86%)	3.33	0.82		3.50	8020		3.51	(0.73	4.00		596	3.47	0.77	4.00

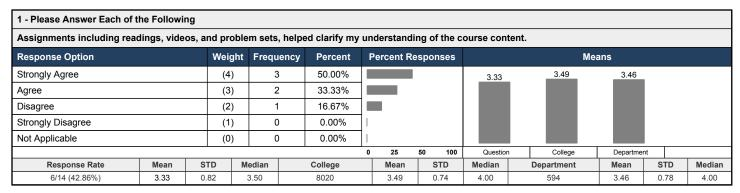
1 - Please Answer Each of	the Followin	ng														
Course materials supporte	ed my learnii	ng of the c	ourse con	tent.												
Response Option	Percent	P	ercent R	esp	onses			Me	ans							
Strongly Agree		(4)) ;	3	50.00%					3.50		3.52	3.45	,		
Agree		(3)) ;	3	50.00%											
Disagree		(2)) ()	0.00%	1										
Strongly Disagree		(1)) ()	0.00%											
Not Applicable		(0)) ()	0.00%											
		·				0	25	50	100	Question	1	College	Departme	nt		
Response Rate	Mean	STD	Median		College		Mean		STD	Median		Department	Mean	STD	Med	dian
6/14 (42.86%)	3.50	0.55	3.50		7974		3.52		0.71	4.00		591	3.45	0.75	4.0	.00

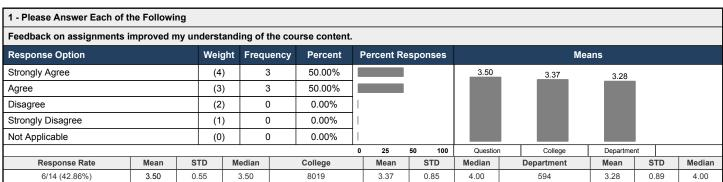
1 - Please Answer Each of t	he Followi	ng														
Examples and/or particular	xamples and/or particular readings used during class time helped me understand the course content.															
Response Option Weight Frequency Percent								Percent Responses Means								
Strongly Agree		(4	.)	4	66.67%				1	3.67		3.52	3.43			
Agree		(3	5)	2	33.33%											
Disagree		(2	2)	0	0.00%											
Strongly Disagree		(1)	0	0.00%	1										
Not Applicable		(0))	0	0.00%	1								l		
			•		•	0	25	50	100	Question	1	College	Departme	nt		
Response Rate	Mean	STD	Medi	ian	College		Mean		STD	Median		Department	Mean	ST	D	Median
6/14 (42.86%)	3.67	0.52	4.0	0	8001		3.52	Τ	0.72	4.00		591	3.43	0.8	4	4.00

Southern Methodist University Dedman - Spring 2019 - 1192

Course: IntrotoMatrixComputation0011192: MATH5316-001-1192-MATH5316 Sect 001 1192 : Daniel Reynolds

Instructor: Daniel Reynolds *
Response Rate: 6/14 (42.86 %)





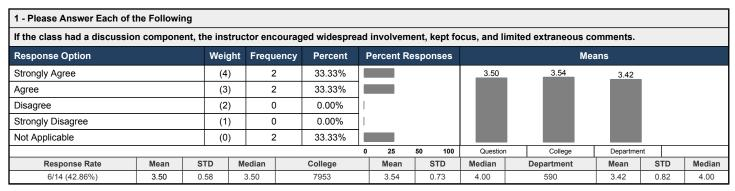
1 - Please Answer Each of	the Followi	ng									
My performance in the cla	ss was clea	rly communi	cated to me	e throughout the	semester.						
Response Option		Weigh	t Frequer	ncy Percent	Percent R	esponses		Me	ans		
Strongly Agree		(4)	4	66.67%			3.67	3.43	3.46	,	
Agree		(3)	2	33.33%							
Disagree		(2)	0	0.00%]						
Strongly Disagree		(1)	0	0.00%]						
Not Applicable		(0)	0	0.00%]						
		•		•	0 25	50 100	Question	n College	Departmer	nt	
Response Rate	Mean	STD	Median	College	Mean	STD	Median	Department	Mean	STD	Median
6/14 (42.86%)	3.67	0.52	4.00	8012	3.43	0.80	4.00	594	3.46	0.76	4.00

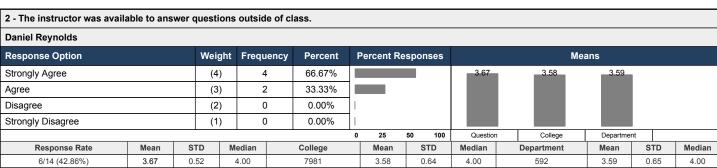
1 - Please Answer Each of	the Followi	ng													
My interest in the subject	My interest in the subject increased as a result of taking this course.														
Response Option Weight Frequency Percent							Percent Responses Means								
Strongly Agree		(4) ;	3	50.00%					3.17		3.28	3.11		
Agree		(3))	1	16.67%					0.17	l		3.11		
Disagree		(2)) :	2	33.33%										
Strongly Disagree		(1)) ()	0.00%	1									
Not Applicable		(0)) ()	0.00%	1									
			'			0	25	50	100	Question	1	College	Departmen	nt	
Response Rate	Mean	STD	Median		College		Mean	S.	TD	Median		Department	Mean	STD	Median
6/14 (42.86%)	3.17	0.98	3.50		8002		3.28	0.	.93	4.00		595	3.11	1.02	3.00

Southern Methodist University Dedman - Spring 2019 - 1192

Course: IntrotoMatrixComputation0011192: MATH5316-001-1192-MATH5316 Sect 001 1192 : Daniel Reynolds

Instructor: Daniel Reynolds *
Response Rate: 6/14 (42.86 %)





3 - How many hours per wee	- How many hours per week did you spend on this course outside of class time?													
Response Option		Weigh	t Frequen	cy Percent	Percent R	esponses		Me	ans					
0-3 Hours		(1)	1	16.67%										
3-6 Hours		(2)	2	33.33%			0.07							
6-9 Hours		(3)	2	33.33%			2.67	2.07	2.31	ı				
9-12 Hours		(4)	0	0.00%	1			_						
12 or More Hours		(5)	1	16.67%										
		·			0 25	50 100	Questio	n College	Departme	nt				
Response Rate	Mean	STD	Median	College	Mean	STD	Median	Department	Mean	STD	Median			
6/14 (42.86%)	2.67	1.37	2.50	7990	2.07	0.98	2.00	592	2.31	1.01	2.00			

4 - Did any particular aspects of this course enhance your learning? Response Rate 5/14 (35.71%)

- I greatly appreciated having typed-up notes that I could print out before class. This instructor's office hours are the most useful office hours that I have ever been to throughout my time at SMU. The homework was very doable and increased my confidence in course material.
- One of the best professors teaching the most interesting class.
- Printed lecture notes and solutions to previous homework
- Dr. Reynolds was always extremely helpful and available outside of class, and he truly wanted students to learn.
- I enjoyed the fact that all of the lecture material was readily available online and typed so it was easy to read. This the first time I had a class with Dr. Reynolds where the notes were typed instead of handwritten and it made a big difference for me.

5 - Did any particular aspects of this course detract from your learning? Response Rate 3/14 (21.43%)

• It wasn't ideal how the instructor was gone for a week for a convention. The instructor was very busy with research and other responsibilities so he wasn't the most available he could have been for his students. The textbook wasn't super helpful. The tests were too difficult seeing as the lowest raw score on the second test was an 11 and the average raw score was a 50.

- None
- N/A